TEXAS 2022 PRIMARY ELECTION RESULTS

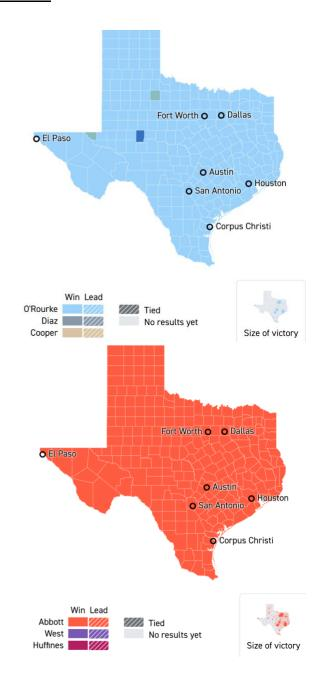
Governor (Dem primary)

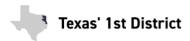
CANDIDATE	VOTES	PCT.
Beto O'Rourke	971,875	91.4%
Joy Diaz	33,425	3.1%
Michael Cooper	32,395	3%
 Rich Wakeland 	13,148	1.2%

97.7% of expected vote in

Governor (GOP primary)

99% of expected vote in		*Incumbent
Chad Prather	73,928	3.8%
Don Huffines	232,635	12%
Allen West	238,285	12.3%
■ Greg Abbott* ✓	1,289,564	66.4% —
CANDIDATE	VOTES	PCT.





Republican results		
MARCH 1 PRIMARY	VOTES	PCT.
Nathaniel Moran GOP	50,923	62.9%
Joe McDaniel GOP	19,620	24.3%
Aditya Atholi GOP	6,145	7.6%
John Porro GOP	4,214	5.2%



Texas' 2nd District

Democratic results

Robin Fulford ran unopposed.

Republican results MARCH 1 PRIMARY	VOTES	PCT.
Dan Crenshaw* GoP ✓	45,458	74.4%
Jameson Ellis GOP	10,168	16.6%
Martin Etwop GOP	2,772	4.5%
Milam Langella GOP	2,721	4.5%
99% of expected vote in		*Incumbent

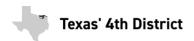


Texas' 3rd District

Democratic results MARCH 1 PRIMARY VOTES PCT. Sandeep Srivastava Doc Shelby DEM 8,448 38% ■ 99% of expected vote in

Republican results

RACE GOES TO RUNOFF		
MARCH 1 PRIMARY	VOTES	PCT.
Van Taylor* GOP	31,168	48.7%
Keith Self GOP	16,959	26.5%
Suzanne Harp GOP	13,319	20.8%
Rickey Williams GOP	1,721	2.7%
99% of expected vote in		*Incumbent





Iro Omere DEM ran unopposed.

Republican results		
MARCH 1 PRIMARY	VOTES	PCT.
Pat Fallon* GOP 🗸	41,049	58.9% —
Dan Thomas GOP	21,089	30.3%
John Harper GOP	7,526	10.8%
99% of expected vote in		*Incumbent



Texas' 5th District

Democratic results

MARCH 1 PRIMARY	VOTES	PCT.
Tartisha Hill DEM	10,401	52.9%
Kathleen Bailey DEM	9,256	47.1%

98.3% of expected vote in

Republican results

Lance Gooden* GOP ran unopposed.

*Incumbent



Texas' 6th District

Republican results



Democratic results

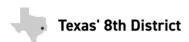
Lizzie Fletcher* Tem ran unopposed.

MAY 24 RUNOFF

*Incumbent

Republican results

VOTES PCT. Johnny Teague GOP 🗸 9,121 63.6% Tim Stroud GOP 5,228 36.4%



Democratic results

Laura Jones DEM ran unopposed.

Republican results MARCH 1 PRIMARY	VOTES	PCT.
Morgan Luttrell GOP	34,108	52.2% —
Christian Collins GOP	14,580	22.3%
Jonathan Hullihan GOP	8,259	12.6%

1,581

2.4%



Texas' 9th District

Democratic results

Al Green* DEM ran unopposed.

*Incumbent

Republican results

Dan McKaughan GOP

Jimmy Leon GOP ran unopposed.



Texas' 10th District

Democratic results

Linda Nuno DEM ran unopposed.

Republican results

Michael McCaul* GOP ran unopposed.

*Incumbent



Texas' 11th District

Republican results

August Pfluger* GOP ran unopposed.

*Incumbent



Texas' 12th District

Democratic results

Trey Hunt **DEM** ran unopposed.

Republican results		
MARCH 1 PRIMARY	VOTES	PCT.
Kay Granger* GoP ✓	46,248	75.1% —
Ryan Catala GOP	8,685	14.1%
Alysia Rieg GOP	6,612	10.7%
99% of expected vote in		*Incumbent



Texas' 13th District

Democratic results

Kathleen Brown DEM ran unopposed.

Republican results

Ronny Jackson* GOP ran unopposed.

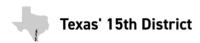
*Incumbent

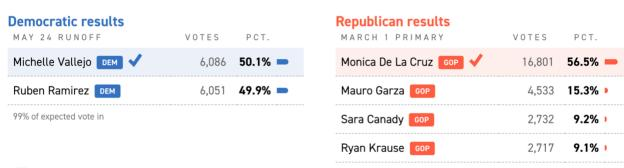


Texas' 14th District

Democratic results MARCH 1 PRIMARY	VOTES	PCT.
Mikal Williams DEM	10,602	50.2%
Eugene Howard DEM	10,497	49.8%
99% of expected vote in		

Republican results		
MARCH 1 PRIMARY	VOTES	PCT.
Randy Weber* GOP	58,043	89.2%
Keith Casey GOP	5,158	7.9%
Ruben Dante GOP	1,850	2.8%
99% of expected vote in		*Incumbent







Texas' 16th District

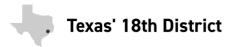


Republican results



Mary Jo Woods ran unopposed.

MARCH 1 PRIMARY	VOTES	PCT.
Pete Sessions* GOP ✓	47,866	69.9%
Jason Nelson GOP	8,326	12.2%
Paulette Carson GOP	7,204	10.5%
Rob Rosenberger GOP	5,075	7.4%
99% of expected vote in		*Incumbent



Democratic results

Sheila Jackson Lee* **DEM** ran unopposed.

Republican results

Carmen Montiel GOP ran unopposed.

*Incumbent



Texas' 19th District

Republican results

Jodey Arrington* GOP ran unopposed.

*Incumbent

*Incumbent



Texas' 20th District

Democratic results

Joaquin Castro* **DEM** ran unopposed.

Republican results

Kyle Sinclair GOP ran unopposed.



Texas' 21st District

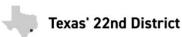
Democratic results

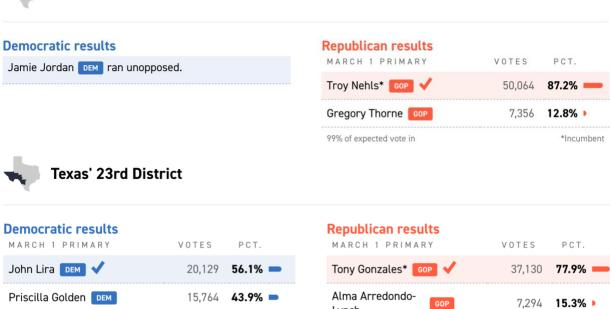
Ricardo Villarreal DEM	7,909	36.5% -
Claudia Zapata DEM 🗸	13,782	63.5%
MAY 24 RUNOFF	VOTES	PCT.

99% of expected vote in

Republican results

MARCH 1 PRIMARY	VOTES	PCT.
Chip Roy* GOP ✓	77,134	83.2%
Robert Lowry GOP	7,560	8.2%
Dana Zavorka GOP	4,163	4.5%
Michael French GOP	3,844	4.1%





Lynch

Alia Garcia GOP

99% of expected vote in



98.2% of expected vote in

Texas' 24th District





Texas' 25th District

Republican results

Roger Williams* GOP ran unopposed.

6.8%

*Incumbent

3,222



Texas' 26th District

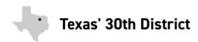
Republican results

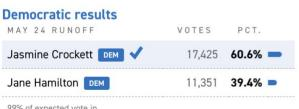
MARCH 1 PRIMARY	VOTES	PCT.
Michael Burgess* GOP	41,790	66.8%
Vincent Gallo GOP	6,413	10.3%
Brian Brazeal GOP	5,877	9.4%
Isaac Smith GOP	5,062	8.1%
99% of expected vote in		*Incumbent



Texas' 27th District

Democratic results MARCH 1 PRIMARY	VOTES	PCT.	Republican results MARCH 1 PRIMARY	VOTES	PCT.
Maclovio Perez DEM	12,891	59.1%	Michael Cloud* GOP ✓	45,618	
Anthony Tristan DEM	5,681	26% -	A.J. Louderback GOP	7,684	12.2%
Victor Melgoza DEM	3,245	14.9%	Chris Mapp GOP	4,533	7.2%
99% of expected vote in			Andrew Alvarez GOP	2,644	4.2%
			99% of expected vote in		*Incumbent







99% of expected vote in

99% of expected vote in



Texas' 31st District

Repu	bli	ican	resu	lts
------	-----	------	------	-----

MARCH 1 PRIMARY	VOTES	PCT.
John Carter [∗] Gop ✓	50,554	71.1%
Mike Williams GOP	14,039	19.7%
Abhiram Garapati GOP	6,549	9.2%
99% of expected vote in		*Incumbent



Texas' 32nd District



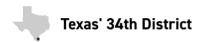




Texas' 33rd District

Democratic results		
MARCH 1 PRIMARY	VOTES	PCT.
Marc Veasey* □EM ✓	16,536	69.3%
Carlos Quintanilla DEM	7,317	30.7%
98.5% of expected vote in		*Incumbent

Republican results MARCH 1 PRIMARY	VOTES	PCT.
Patrick Gillespie GOP	5,646	63.4%
Robert Mac Glaflin GOP	3,264	36.6% -
98.5% of expected vote in		



Democratic results MARCH 1 PRIMARY	VOTES	PCT.
Vicente Gonzalez* DEM 🗸	23,408	64.8%
Laura Cisneros DEM	8,425	23.3%
Beatriz Reynoso DEM	1,277	3.5%
William Thompson DEM	1,077	3%

Republican results MARCH 1 PRIMARY	VOTES	PCT.
Mayra Flores GOP	9,479	60.4%
Frank McCaffrey GOP	3,432	21.9%
Gregory Kunkle GOP	1,673	10.7%
Juana Cantu- Cabrera	1,113	7.1%

99% of expected vote in

*Incumbent



99% of expected vote in

Texas' 35th District

Democratic results		
MARCH 1 PRIMARY	VOTES	PCT.
Greg Casar DEM 🗸	25,313	61.2%
Eddie Rodriguez DEM	6,438	15.6%
Rebecca Viagran DEM	6,416	15.5%
Carla-Joy Sisco DEM	3,163	7.7%





Texas' 36th District

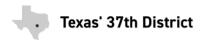
Democratic results

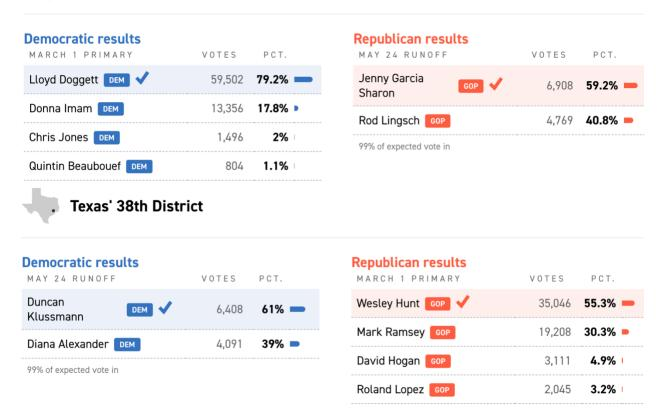
Jon Haire DEM ran unopposed.

Republican results

Brian Babin* GOP ran unopposed.

*Incumbent





SOURCE: https://www.politico.com/2022-election/results/texas/house/